KINGSOFT (3888.HK)

Strong 3Q results, 'Buy' rating

Rating: Buy, CP: HKD20.60, TP: HKD24.08

Bloomberg | Reuters | POEMS 3888.HK | 3888.HK | 3888HK Industry: Software & Services PhillipCapital
Your Partner In Finance

Phillip Securities Research Pte Ltd

18 December 2013

Company Profile

Kingsoft is a Chinese software and internet service company with main businesses including internet security, office software, entertainment software, cloud computing and on-line translation. Kingsoft provides a range of products and services such as Kingsoft Internet Security (KIS), Kingsoft PowerWord, WPS Office and online games.

Investment rationales

3Q2013 business results:

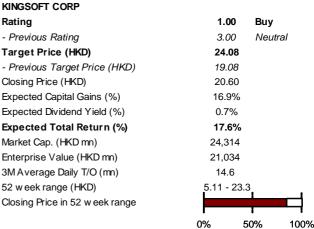
Kingsoft (KS) presented a strong quarter result; with a reporting revenue of RMB 551mn, up 11% QoQ or 51% YoY. Online game business generated RMB 271mn in revenue (up 28% YoY or flat QoQ) while application software business expanded 78% YoY (or 23% QoQ) to RMB 270mn. The operating profit for the first three quarters cumulated to RMB 504mn, representing a 64% YoY increase.

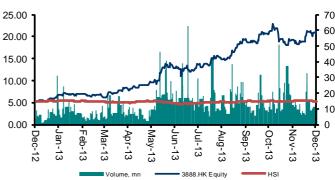
Mobile games business review:

Mobile games segment contributed 8% of KIS revenue in 3Q13, with around 400 games on the company's mobile game platform. With the company started monetization of its mobile user traffic, management sees potentials in mobile advertising revenue in future.

WPS business review:

WPS business is also an important part of KS's business. Securing big corporate contracts helped revenue from this sector rose 37% QoQ to RMB 78mn, accounting for 14% of its revenue in 3Q13. In addition to the guidelines from State Council instructing the usage of legitimate software, KS, being a leading office software vendor, is expected to benefit largely from the policy.





Key Financial Summary

FYE	FY11	FY12	FY13E	FY14E
Revenue (RMB mn)	1,021	1,411	2,100	2,700
Net Profit, adj. (RMB mn)	337	450	670	791
EPS, adj. (HKD)	0.37	0.49	0.58	0.69
P/E (X),adj.	7.2	10.9	32.7	27.7
BVPS (HKD)	2.25	2.69	3.20	3.88
P/B (X)	1.2	2.0	6.0	4.9
DPS (HKD)	0.10	0.11	0.12	0.15
Div. Yield (%)	3.7%	2.1%	0.6%	0.8%

Source: Bloomberg, PSR est.

Valuation Method

PE

Analyst
Phillip Research Team

+65 65311240 research@phillip.com.sg



R&D as a significant cost component:

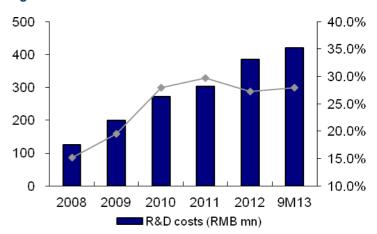
R&D costs for 9M2013 rose to RMB421 mn, which is already 9% higher than the total R&D cost in 2012 (RMB 385 mn), representing 28% of total revenue. With its large investment, the 9 mobile games currently under development might further boost the revenue.

Fig.1 3Q2013 results highlight

(RMB mn)	3Q13	3Q12	YoY	Comments
Revenue	551	365	51.0%	
-Online game	271	211	28.4%	Mainly attributable to JX Online III and new games launched
-Application software	270	152	77.6%	Driven by higher user traffic & growth in WPS business
-Others	10	2	400.0%	
Gross profit	471	321	46.7%	Gross margin dropped 2.5% to 85.5%
PBT	198	135	46.7%	
Net profit	163	108	50.9%	
EPS (HK\$ cents)	14.10	9.40	50.0%	
DPS (HK\$ cents)	N/A	N/A	N/A	

Source: PSR, Bloomberg

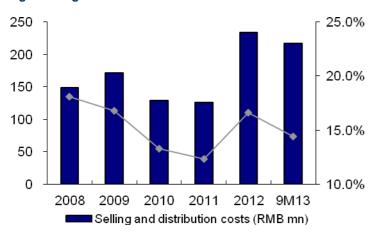
Fig.2 R&D costs and % to revenue



Source: PSR, Bloomberg



Fig.3 Selling and distribution costs and % to revenue



Source: PSR, Bloomberg

Valuation

We give a target price of HK\$24.08 based on a sum of parts PE valuation. By applying 10x PE on online game business and 41x PE on application software due to higher growth in the business.

Fig.4 Valuation

(HKD mn)	2014E revenue	2014E earnings	Target 2014E PER	Est. fair value	Est. fair value per share (HKD)
Online Games	1,600	650	10	6,500	5.48
Application Software	1,850	460	41	18,860	15.90
2014E cash per share					2.70
Price target (HKD)					24.08

Source: PSR

Major risks

 The company spent a large proportion of its revenue in R&D. This is an important factor for stronger revenue growth, but in case the market response to new games is under satisfactory, the company might suffer a great loss.





Financial Status

FYE	FY11	FY12	FY13E	FY14E	FY15E
Valuation Ratios					
P/E (X), reported	7.5	11.3	32.7	27.7	25.4
P/E (X), adj.	7.2	10.9	32.7	27.7	25.4
P/B (X)	1.2	2.0	6.0	4.9	5.8
Dividend Yield (%)	3.7%	2.1%	0.6%	0.8%	0.7%
Dividend payout ratio (%)	26.7%	22.3%	20.6%	21.8%	16.8%
Per share data (HKD)					
EPS, reported	0.36	0.47	0.58	0.69	0.89
EPS, adj.	0.37	0.49	0.58	0.69	0.89
DPS	0.10	0.11	0.12	0.15	0.15
BVPS	2.25	2.69	3.20	3.88	3.88
Growth & Margins (%)					
Growth					
Revenue	5.1%	38.3%	48.8%	31.0%	24.4%
EBITDA	5.3%	27.1%	47.9%	31.0%	24.4%
Net Income, adj.	-12.2%	33.7%	48.7%	18.1%	29.6%
Margins					
EBITDA margin	38.3%	35.2%	47.0%	48.0%	48.0%
EBIT margin	29.2%	28.9%	27.3%	36.0%	36.0%
Net Profit margin	33.0%	31.9%	31.9%	28.8%	30.0%
Key Ratios					
ROE(%)	16.7%	19.4%	53.3%	21.0%	21.0%
ROA (%)	12.3%	13.5%	36.8%	13.0%	13.0%
Net Gearing (%)	Net cash	Net cash	Net cash	Net cash	Net cash
Income Statement (RMB mn)	FY11	FY12	FY13E	FY14E	FY15E
Revenue	1,021	1,411	2,100	2,750	3,420
EBITDA	391	497	735	963	1,197
Depreciation & amortisation	(93)	(89)	(161)	(207)	(60)
EBIT	298	408	574	738	1,137
Net finance (expense)/income	62	89	251	236	113
Associates & JVs	(6)	9	0	0	0
Other items	31	22	0	0	0
Profit before tax	385	528	825	974	1,250
Taxation	(50)	(61)	(70)	(90)	(120)
Profit after tax	335	466	755 [°]	884	1,130
Non-controlling interest	(10)	(34)	(85)	(93)	(105)
Net income, reported	325	433	670	7 91	1,025
Net income, adj	337	450	670	791	1,025

Source: PSR est.



Important Information

This publication is prepared by Phillip Securities Research Pte Ltd., 250 North Bridge Road, #06-00, Raffles City Tower, Singapore 179101 (Registration Number: 198803136N), which is regulated by the Monetary Authority of Singapore ("Phillip Securities Research"). By receiving or reading this publication, you agree to be bound by the terms and limitations set out below.

This publication has been provided to you for personal use only and shall not be reproduced, distributed or published by you in whole or in part, for any purpose. If you have received this document by mistake, please delete or destroy it, and notify the sender immediately. Phillip Securities Research shall not be liable for any direct or consequential loss arising from any use of material contained in this publication.

The information contained in this publication has been obtained from public sources, which Phillip Securities Research has no reason to believe are unreliable and any analysis, forecasts, projections, expectations and opinions (collectively, the "Research") contained in this publication are based on such information and are expressions of belief of the individual author or the indicated source (as applicable) only. Phillip Securities Research has not verified this information and no representation or warranty, express or implied, is made that such information or Research is accurate, complete, appropriate or verified or should be relied upon as such. Any such information or Research contained in this publication is subject to change, and Phillip Securities Research shall not have any responsibility to maintain or update the information or Research made available or to supply any corrections, updates or releases in connection therewith. In no event will Phillip Securities Research or persons associated with or connected to Phillip Securities Research, including but not limited its officers, directors, employees or persons involved in the preparation or issuance of this report, (i) be liable in any manner whatsoever for any consequences (including but not limited to any special, direct, indirect, incliental or consequential losses, loss of profits and damages) of any reliance or usage of this publication or (ii) accept any legal responsibility from any person who receives this publication, even if it has been advised of the possibility of such damages. You must make the final investment decision and accept all responsibility for your investment decision, including, but not limited to your reliance on the information, data and/or other materials presented in this publication.

Any opinions, forecasts, assumptions, estimates, valuations and prices contained in this material are as of the date indicated and are subject to change at any time without prior notice.

Past performance of any product referred to in this publication is not indicative of future results.

This report does not constitute, and should not be used as a substitute for, tax, legal or investment advice. This publication should not be relied upon exclusively or as authoritative, without further being subject to the recipient's own independent verification and exercise of judgment. The fact that this publication has been made available constitutes neither a recommendation to enter into a particular transaction, nor a representation that any product described in this material is suitable or appropriate for the recipient. Recipients should be aware that many of the products, which may be described in this publication involve significant risks and may not be suitable for all investors, and that any decision to enter into transactions involving such products should not be made, unless all such risks are understood and an independent determination has been made that such transactions would be appropriate. Any discussion of the risks contained herein with respect to any product should not be considered to be a disclosure of all risks or a complete discussion of such risks.

Nothing in this report shall be construed to be an offer or solicitation for the purchase or sale of any product. Any decision to purchase any product mentioned in this research should take into account existing public information, including any registered prospectus in respect of such product.

Phillip Securities Research, or persons associated with or connected to Phillip Securities Research, including but not limited to its officers, directors, employees or persons involved in the preparation or issuance of this report, may provide an array of financial services to a large number of corporations in Singapore and worldwide, including but not limited to commercial / investment banking activities (including sponsorship, financial advisory or underwriting activities), brokerage or securities trading activities. Phillip Securities Research, or persons associated with or connected to Phillip Securities Research, including but not limited to its officers, directors, employees or persons involved in the preparation or issuance of this report, may have participated in or invested in transactions with the issuer(s) of the securities mentioned in this publication, and may have performed services for or solicited business from such issuers. Additionally, Phillip Securities Research, or persons associated with or connected to Phillip Securities Research, including but not limited to its officers, directors, employees or persons involved in the preparation or issuance of this report, may have provided advice or investment services to such companies and investments or related investments, as may be mentioned in this publication.

Phillip Securities Research or persons associated with or connected to Phillip Securities Research, including but not limited to its officers, directors, employees or persons involved in the preparation or issuance of this report may, from time to time maintain a long or short position in securities referred to herein, or in related futures or options, purchase or sell, make a market in, or engage in any other transaction involving such securities, and earn brokerage or other compensation in respect of the foregoing. Investments will be denominated in various currencies including US dollars and Euro and thus will be subject to any fluctuation in exchange rates between US dollars and Euro or foreign currencies and the currency of your own jurisdiction. Such fluctuations may have an adverse effect on the value, price or income return of the investment.

To the extent permitted by law, Phillip Securities Research, or persons associated with or connected to Phillip Securities Research, including but not limited to its officers, directors, employees or persons involved in the preparation or issuance of this report, may at any time engage in any of the above activities as set out above or otherwise hold a interest, whether material or not, in respect of companies and investments or related investments, which may be mentioned in this publication. Accordingly, information may be available to Phillip Securities Research, or persons associated with or connected to Phillip Securities Research, including but not limited to its officers, directors, employees or persons involved in the preparation or issuance of this report, which is not reflected in this material, and Phillip Securities Research, or persons associated with or connected to Phillip Securities Research, including but not limited to its officers, directors, employees or persons involved in the preparation or issuance of this report, may, to the extent permitted by law, have acted upon or used the information prior to or immediately following its publication. Phillip Securities Research, or persons associated with or connected to Phillip Securities Research, including but not limited its officers, directors, employees or persons involved in the preparation or issuance of this report, may have issued other material that is inconsistent with, or reach different conclusions from, the contents of this material.

The information, tools and material presented herein are not directed, intended for distribution to or use by, any person or entity in any jurisdiction or country where such distribution, publication, availability or use would be contrary to the applicable law or regulation or which would subject Phillip Securities Research to any registration or licensing or other requirement, or penalty for contravention of such requirements within such jurisdiction.



Section 27 of the Financial Advisers Act (Cap. 110) of Singapore and the MAS Notice on Recommendations on Investment Products (FAA-N01) do not apply in respect of this publication.

This material is intended for general circulation only and does not take into account the specific investment objectives, financial situation or particular needs of any particular person. The products mentioned in this material may not be suitable for all investors and a person receiving or reading this material should seek advice from a professional and financial adviser regarding the legal, business, financial, tax and other aspects including the suitability of such products, taking into account the specific investment objectives, financial situation or particular needs of that person, before making a commitment to invest in any of such products.

Please contact Phillip Securities Research at [65 65311240] in respect of any matters arising from, or in connection with, this document.

This report is only for the purpose of distribution in Singapore.

Contact Information (Singapore Research Team)

Management Chan Wai Chee

(CEO, Research - Special Opportunities)

Joshua Tan

(Head, Research - Equities & Asset Allocation)

Research Operations Officer +65 6531 1231

Jermaine Tock

+65 6531 1240

Macro | Asset Allocation | Equities

Joshua Tan +65 6531 1249 Commodities | Offshore & Marine

+65 6531 1249

Nicholas Ong +65 6531 1440 **US Equities** Wong Yong Kai

+65 6531 1685

Telecoms

Colin Tan +65 6531 1221 Real Estate

Caroline Tay +65 6531 1792 **Real Estate** Lucas Tan

+65 6531 1229

Market Analyst | Equities

+65 6531 1791 Kenneth Koh

> **SINGAPORE** Phillip Securities Pte Ltd

Raffles City Tower 250, North Bridge Road #06-00 Singapore 179101 Tel +65 6533 6001 Fax +65 6535 6631

Website: www.poems.com.sg

Contact Information (Regional Member Companies) MALAYSIA Phillip Capital Management Sdn Bhd

B-3-6 Block B Level 3 Megan Avenue II, No. 12, Jalan Yap Kwan Seng, 50450 Kuala Lumpur Tel +603 2162 8841

Fax +603 2166 5099 Website: www.poems.com.my

JAPAN

Phillip Securities Japan, Ltd.

4-2 Nihonbashi Kabuto-cho Chuo-ku, Tokyo 103-0026 Tel +81-3 3666 2101 Fax +81-3 3666 6090

Website: www.phillip.co.jp

THAILAND

Phillip Securities (Thailand) Public Co. Ltd

15th Floor, Vorawat Building,

849 Silom Road, Silom, Bangrak,

Bangkok 10500 Thailand

Tel +66-2 6351700 / 22680999

Fax +66-2 22680921

Website www.phillip.co.th

INDONESIA

PT Phillip Securities Indonesia ANZ Tower Level 23B,

JI Jend Sudirman Kav 33A Jakarta 10220 - Indonesia Tel +62-21 5790 0800 Fax +62-21 5790 0809

Website: www.phillip.co.id

FRANCE

King & Shaxson Capital Limited

3rd Floor, 35 Rue de la Bienfaisance 75008 Paris France

Tel +33-1 45633100 Fax +33-1 45636017

Website: www.kingandshaxson.com

UNITED STATES Phillip Futures Inc

141 W Jackson Blvd Ste 3050 The Chicago Board of Trade Building Chicago, IL 60604 USA Tel +1-312 356 9000 Fax +1-312 356 9005

INDIA

PhillipCapital (India) Private Limited

No. 1, C Block, 2nd Floor, Modern Center, Jacob Circle, K. K. Marg, Mahalaxmi Mumbai 400011

Tel: (9122) 2300 2999 Fax: (9122) 6667 9955 Website: www.phillipcapital.in

AUSTRALIA PhillipCapital

Level 12, 15 William Street, Melbourne, Victoria 3000, Australia Tel +61-03 9629 8288 Fax +61-03 9629 8882

Website: www.phillipcapital.com.au

HONG KONG Phillip Securities (HK) Ltd

11/F United Centre 95 Queensway Hong Kong Tel +852 2277 6600 Fax +852 2868 5307

Websites: www.phillip.com.hk

CHINA

Phillip Financial Advisory (Shanghai) Co Ltd

No 550 Yan An East Road, Ocean Tower Unit 2318, Postal code 200001 Tel +86-21 5169 9200 Fax +86-21 6351 2940

Website: www.phillip.com.cn

UNITED KINGDOM King & Shaxson Capital Limited

6th Floor, Candlewick House, 120 Cannon Street, London, EC4N 6AS Tel +44-20 7426 5950 Fax +44-20 7626 1757

Website: www.kingandshaxson.com

SRI LANKA

Asha Phillip Securities Limited

No 321, Lakshmans Building, 2nd floor, Galle Road, Colombo 3, Sri Lanka

Tel: (94) 11 2429 100 Fax: (94) 11 2429 199 Website: www.ashaphillip.net/home.htm