Macro Trader

Long China, Long Commodities Sell Gold (again), Sell Treasuries (again too) PhillipCapital
Your Partner In Finance

9 September 2013 Phillip Securities Research Pte Ltd

By Joshua Tan (Research Assistant: Kenneth Koh)
Products: ETF | CFD | SBL | UT

Revised table summary of Asset Strategy (Pg.4), with ETF and CFD instruments to trade the outlook (Pg.5). Tactical trading without front-load sales charge is available with a Phillip UT WRAP account.

OW = Overweight; NW = Neutralweight; UW = Underweight Note: Neutralweight is equivalent to our previous rating of Marketweight

* Register for our every Monday 11.15am Market Outlook Live Webinar by going to www.poems.com.sg > Weekly Webinar Market Call by Phillip Research

I suppose our title could not be more blunt.

Long China as the economy (i.e. growth) is picking up, inflation is subdued, valuations are rock bottom, and the main China A-share index, the CSI 300 has put in a double bottom in the weekly charts (please watch today's webinar* as our technical analyst will go thru the charts in detail). We are maintaining our long term OW on Greater China and upgrading our short-term UW to OW to bring the call in line with improving near term fundamentals. Long China with ETF 83188.HK.

Long the Commodity Index S&P GSCI as G4 economies US, EZ, JP and CN are picking up. On the technical front, the significant downward sloping trendline has been breeched which is a bullish sign (please watch today's webinar* as our technical analyst will go thru the charts in detail). We are upgrading Commodities to an OW from NW. Long Commodities with ETF GSG.US.

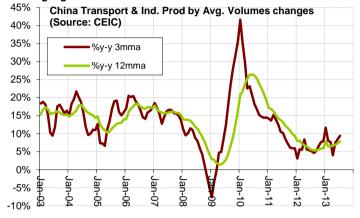
Short Gold, again... last 25th Oct12 we went UW Gold, the precious metal consequently sold off 34%, one of our best calls. Now that we have had a 19% rebound is this the end of the selling? Doubt it, we continue to hold the view that the US economy is improving, its trade deficit is narrowing (manufacturing returning, shale gas), and the budget deficit is also normalising, hence the US\$ is on a strengthening path. Thus the macro conditions for a resilient Gold rebound are weak, throw in QE tapering and the dollar will strengthen even more – sell Gold if you have still have it, short it if you don't. Maintain UW. (Short the SPDR Gold ETF 087.SGX via Shares Borrowing and Lending, Call your TR or SBL Direct: +65 65315454 for procedures and risks).

Short US Treasuries, again... we have been UW US Treasuries since year start 4th Jan13 (-11.4% ytd) and we still think the case is on to keep selling treasuries. An improving US economy should favour stocks over bonds, and QE tapering is likely to have a worse off effect on bonds than on stocks as ultimately, tapering signifies a strengthening economy. Shorting US treasuries can be done through **ETF TBT.US.** Maintain UW on US Treasuries.

The above represents our best effort analysis and is not a crystal ball, keep your stops tight and bailout if it does not work.

Long China:- ETF 83188.HK

Our proprietary indicator of average changes in volumes shipped in China by transport and industrial production indicates a steady trending higher.



Inflation in China is not an issue - no need to raise interest rates

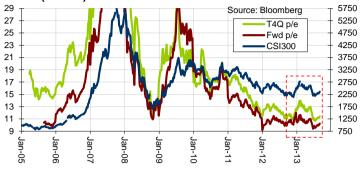


Chinese firms are experiencing profit growth again



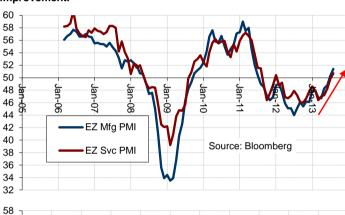


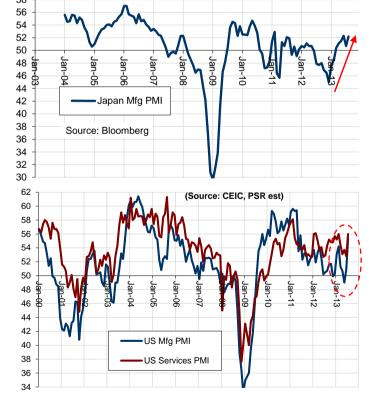
China index, the CSI 300 (ETF 83188.HK), has put in a double bottom in the weekly charts (see today's webinar), valuations are also at rock bottom (red box).

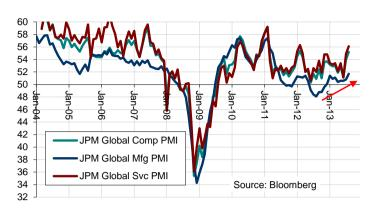


Long the Commodity Index:- ETF GSG.US

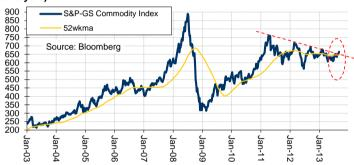
Global Growth sure is picking up, from EZ, JP, US and CN as we have seen, thats 75% of the world's output. Global PMIs confirm the improvement.





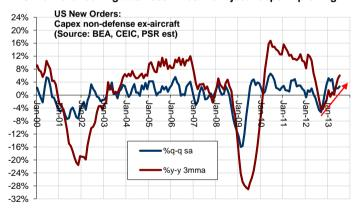


The commodity index S&P GSCI (ETF GSG.US) has been struggling to break thru that downward slopping trendline for almost 3yrs. It has finally cleared it convincingly for a few weeks now (hard to tell on this chart but please tune in to today's webinar for a detailed technical analysis).



Short Gold (again...):- Short SPDR Gold ETF O87.SGX

US economy is likely to have a stronger GDP print in 2H13 than in 1H13. Forward looking business investment just keeps improving.



July's non-farm payrolls report was a little disappointing, but seen in terms of overall trend growth – US employment is steady







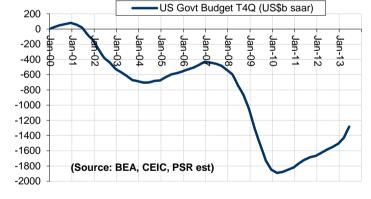
US corporate profits still trending higher



US Trade Deficit is also beginning to contract as the shale energy revolution reduces fuel imports and makes US manufacturing exports more competitive – this is positive for the Dollar (and growth!)



US govt budget deficit is also on a narrowing trend as the sequester works its way thru the budget. Even as fiscal tightening occurs, the economy is on a steady albeit slow improvement.



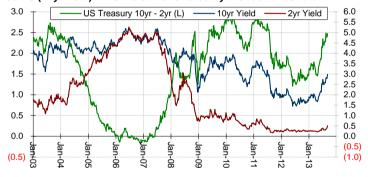
Improving growth, profit growth, reducing trade deficit, reducing govt budget deficit imply a strengthening US\$, what more with the end of QE – macro conditions are good for the dollar but bad for gold. Lots of clients have asked us if it was worth getting back into Gold, we do not believe so and in fact would take the bearish view.



Short US Treasuries (again...):- ETF TBT.US

We have already gone over the case for a stronger US economy in our short gold section, the same macro outlook suggests further downside for US treasuries, as in the face of stronger growth, portfolio managers are bound to prefer stocks over bonds. QE tapering also suggests the largest buyer of 10yr US treasuries – the Fed – will at least begin slowing down the pace of purchases from the current US\$85b/mth to perhaps US\$75b instead. Such a move would send the signal that the slower purchases mark the beginning of a steady withdrawal to an outright stop by perhaps 4q14. Bonds at the longer end of the curve (10yr) are selling off and we think this will continue, hence we suggest to short the asset class with ETF TBT.US.

Widening of the US yield curve has been primarily due to selling at the long end of the curve (>10yr note), not so much the short end of the curve (<2yr note) which is still anchored by the fed funds rate.





Phillip Securities Research: Asset Allocation Strategy

Returns incl. Yield	<u>2012</u>	2012 total retu	<u>ırn</u>	<u>2013</u>	2013 total return	
Bonds						
US Treasuries	UW from OW 9 Oct	7.0%	correct	UW	-11.4%	correct
US MBS	OW	4.7%	wrong	UW from OW 23 Jan	-3.5%	correct
US Corp IG	NW from OW 9 Oct	16.5%	correct	UW	-8.1%	correct
US Corp HY	OW	20.1%	correct	NW from OW 18 Feb	0.8%	correct
EM-Asia US\$ IG	OW	19.6%	correct	UW from OW 23 Jan	-8.9%	correct
EM-Asia LC IG	OW	13.3%	correct	NW from OW 23 Jan	-9.4%	correct
EM-Asia HY	OW	30.8%	correct	NW from OW 18 Feb	-6.7%	correct
simple average:	OW	/ 16.0%	correct	NW	/ -6.7% \	CORRECT
Equities					}	
World	NW	15.4%	correct	OW	14.2%	CORRECT
US	NW from UW 21 Dec	13.8%	shld have MW in Jun not Dec!	OW from NW 18 Mar	18.0%	correct
EZ	UW	17.8%	wrong	UW	11.6%	under review
JP	-			OW	36.6%	correct
Korea	NW	12.8%	correct	NW	-2.6%	wrong
Taiwan	NW	12.2%	correct	NWNW	7.1%	wrong
China-A	OW 22 Oct	7.8%	timely!	OW	-1.3%	maintain
China-H	OW 22 Oct	17.8%	caught 2nd move	OW	-1.0%	maintain
HK	OW 8 Oct	26.1%	caught 2nd move	OW	5.0%	maintain
SG	OW	23.5%	correct	OW	-0.8%	maintain
MY	NW	13.4%	correct	NW	5.4%	under review
TH	OW	29.6%	correct	OW	-6.8%	under review
ID	NW	11.3%	correct	OW from NW 11 Apr	-10.0%	under review
PH	QW	36.8%	_correct	NW from OW 5 Jun	4.9%	correct
India	UW	29.3%	wrong	UW	-2.5%	correct
Commodities	UW	-3.4%	correct	OW from NW 9 Sep	-1.4%	upgraded
Gold	UW 25th Oct	-2.9%	correct	UW	-16.8%	CORRECT

OW = Overweight | NW = Neutralweight | UW = Underweight (Souce: PSR, Bloomberg)





Global Macro, Asset Strategy Team, Phillip Securities Research

OW = Overweight ; MW = Neutralweight ; UW = Underweight

Broad Asset	Sub-Asset		<u>ETF</u>		Phillip CFD	
Bonds (MW) US Treasuries			TLH.AMEX / TLT.AMEX			
	US Mortgage Backed		VMBS.AMEX / MBG.AMEX			
US Corp			VCLT.AMEX / LQD.AMEX			
US Corp High Yield			HYG.AMEX / JNK.AMEX			
EM US\$ Govt			EMB.AMEX			
EM LC Govt			LEMB.AMEX			
EM US\$ HY Corp & Govt			EMHY.AMEX			
Asian US\$ Govt & Corp			N6M.SGX			
	Asian LC Govt & Corp		N6L.SGX			
	Asian US\$ Corp HY		O9P.SGX			
Equities (OW) US		SPDR S&P 500 (SPY:AMEX)		US SP 500 Index USD5 CFD (S&P500) / Wall Street Index USD1 CFD (DJIA)/ US Tech 100 Index USD5 CFD		
	Europe		SPDR Stoxx 50 (FEU:AMEX)			
	Australia		iShares MSCI Australia (IOZ:ASX)			
	Japan		Lyxor Japan TOPIX (CW4:SGX)		Japan 225 Index JPY100 CFD (Nikkei 225) / Tokyo Index JPY1000 CFD (Topix)	
	S.Korea		DBXT - MSCI Korea (IH2:SGX)			
	Taiwan		DBXT - MSCI Taiwan (HD7:SGX)		Taiwan Index USD20 CFD (MSCI Taiwan)	
China A shares China H shares HK Singapore			CSI300 (83188.HK) / SSE 50 (JK8.SGX)		FTSE China A50 Index USD1 CFD	
			HKCEI (2828.HK)		H Shares Index HKD5 CFD (HSCEI)	
			Hang Seng (2800.HK)		Hong Kong 40 Index HKD5 CFD (Hang Seng)	
			SPDR STI (ES3:SGX)	CIMB ASEAN40	STI SGD5 CFD / S'pore Index SGD20 CFD (SMSCI)	
	Malaysia		DBXT - MSCI Malaysia (LG6:SGX)	ETF	FBM KLCI MYR10 CFD	
Thailand Indonesia Phillippines Vietnam			DBXT - MSCI Thailand TRN (LG7:SGX) DBXT - MSCI Indonesia (KJ7:SGX) (QS0:SGX for S\$ or M62:SGX for US\$)		or .	
					Indonesia Index USD1 CFD (MSCI Indon)	
			DBXT - MSCI Philippines (N2E:SGX)	11102.00X 101 00¢)		
			DBXT - FTSE Vietnam (HD9:SGX)			
	India		iShares MSCI India (I98:SGX)		India50 Index USD1 CFD (S&P CNX Nifty)	
Commodities			Lyxor Commodity 10\$US (A0W:SGX)			
Gold			SPDR Gold ETF (O87:SGX or GLD:AMEX)		





Important Information

This publication is prepared by Phillip Securities Research Pte Ltd., 250 North Bridge Road, #06-00, Raffles City Tower, Singapore 179101 (Registration Number: 198803136N), which is regulated by the Monetary Authority of Singapore ("Phillip Securities Research"). By receiving or reading this publication, you agree to be bound by the terms and limitations set out below.

This publication has been provided to you for personal use only and shall not be reproduced, distributed or published by you in whole or in part, for any purpose. If you have received this document by mistake, please delete or destroy it, and notify the sender immediately. Phillip Securities Research shall not be liable for any direct or consequential loss arising from any use of material contained in this publication.

The information contained in this publication has been obtained from public sources, which Phillip Securities Research has no reason to believe are unreliable and any analysis, forecasts, projections, expectations and opinions (collectively, the "Research") contained in this publication are based on such information and are expressions of belief of the individual author or the indicated source (as applicable) only. Phillip Securities Research has not verified this information and no representation or warranty, express or implied, is made that such information or Research is accurate, complete, appropriate or verified or should be relied upon as such. Any such information or Research contained in this publication is subject to change, and Phillip Securities Research shall not have any responsibility to maintain or update the information or Research made available or to supply any corrections, updates or releases in connection therewith. In no event will Phillip Securities Research or persons associated with or connected to Phillip Securities Research, including but not limited its officers, directors, employees or persons involved in the preparation or issuance of this report, (i) be liable in any manner whatsoever for any consequences (including but not limited to any special, direct, indirect, incidental or consequential losses, loss of profits and damages) of any reliance or usage of this publication or (ii) accept any legal responsibility from any person who receives this publication, even if it has been advised of the possibility of such damages. You must make the final investment decision and accept all responsibility for your investment decision, including, but not limited to your reliance on the information, data and/or other materials presented in this publication.

Any opinions, forecasts, assumptions, estimates, valuations and prices contained in this material are as of the date indicated and are subject to change at any time without prior notice.

Past performance of any product referred to in this publication is not indicative of future results.

This report does not constitute, and should not be used as a substitute for, tax, legal or investment advice. This publication should not be relied upon exclusively or as authoritative, without further being subject to the recipient's own independent verification and exercise of judgment. The fact that this publication has been made available constitutes neither a recommendation to enter into a particular transaction, nor a representation that any product described in this material is suitable or appropriate for the recipient. Recipients should be aware that many of the products, which may be described in this publication involve significant risks and may not be suitable for all investors, and that any decision to enter into transactions involving such products should not be made, unless all such risks are understood and an independent determination has been made that such transactions would be appropriate. Any discussion of the risks contained herein with respect to any product should not be considered to be a disclosure of all risks or a complete discussion of such risks.

Nothing in this report shall be construed to be an offer or solicitation for the purchase or sale of any product. Any decision to purchase any product mentioned in this research should take into account existing public information, including any registered prospectus in respect of such product.

Phillip Securities Research, or persons associated with or connected to Phillip Securities Research, including but not limited to its officers, directors, employees or persons involved in the preparation or issuance of this report, may provide an array of financial services to a large number of corporations in Singapore and worldwide, including but not limited to commercial / investment banking activities (including sponsorship, financial advisory or underwriting activities), brokerage or securities trading activities. Phillip Securities Research, or persons associated with or connected to Phillip Securities Research, including but not limited to its officers, directors, employees or persons involved in the preparation or issuance of this report, may have participated in or invested in transactions with the issuer(s) of the securities mentioned in this publication, and may have performed services for or solicited business from such issuers. Additionally, Phillip Securities Research, or persons associated with or connected to Phillip Securities Research, including but not limited to its officers, directors, employees or persons involved in the preparation or issuance of this report, may have provided advice or investment services to such companies and investments or related investments, as may be mentioned in this publication.

Phillip Securities Research or persons associated with or connected to Phillip Securities Research, including but not limited to its officers, directors, employees or persons involved in the preparation or issuance of this report may, from time to time maintain a long or short position in securities referred to herein, or in related futures or options, purchase or sell, make a market in, or engage in any other transaction involving such securities, and earn brokerage or other compensation in respect of the foregoing. Investments will be denominated in various currencies including US dollars and Euro and thus will be subject to any fluctuation in exchange rates between US dollars and Euro or foreign currencies and the currency of your own jurisdiction. Such fluctuations may have an adverse effect on the value, price or income return of the investment.

To the extent permitted by law, Phillip Securities Research, or persons associated with or connected to Phillip Securities Research, including but not limited to its officers, directors, employees or persons involved in the preparation or issuance of this report, may at any time engage in any of the above activities as set out above or otherwise hold a interest, whether material or not, in respect of companies and investments or related investments, which may be mentioned in this publication. Accordingly, information may be available to Phillip Securities Research, or persons associated with or connected to Phillip Securities Research, including but not limited to its officers, directors, employees or persons involved in the preparation or issuance of this report, which is not reflected in this material, and Phillip Securities Research, or persons associated with or connected to Phillip Securities Research, including but not limited to its officers, directors, employees or persons involved in the preparation or Phillip Securities Research, or persons associated with or connected to Phillip Securities Research, or persons associated with or connected to Phillip Securities Research, or persons associated with or connected to Phillip Securities Research, including but not limited its officers, employees or persons involved in the preparation or issuance of this report, may have issued other material that is inconsistent with, or reach different conclusions from, the contents of this material.

The information, tools and material presented herein are not directed, intended for distribution to or use by, any person or entity in any jurisdiction or country where such distribution, publication, availability or use would be contrary to the applicable law or regulation or which would subject Phillip Securities Research to any registration or licensing or other requirement, or penalty for contravention of such requirements within such jurisdiction.

9 September 2013



Section 27 of the Financial Advisers Act (Cap. 110) of Singapore and the MAS Notice on Recommendations on Investment Products (FAA-N01) do not apply in respect of this publication.

This material is intended for general circulation only and does not take into account the specific investment objectives, financial situation or particular needs of any particular person. The products mentioned in this material may not be suitable for all investors and a person receiving or reading this material should seek advice from a professional and financial adviser regarding the legal, business, financial, tax and other aspects including the suitability of such products, taking into account the specific investment objectives, financial situation or particular needs of that person, before making a commitment to invest in any of such products.

Please contact Phillip Securities Research at [65 65311240] in respect of any matters arising from, or in connection with, this document,

This report is only for the purpose of distribution in Singapore.

Management

Chan Wai Chee

(CEO, Research - Special Opportunities)

(Head, Research - Equities & Asset Allocation)

Contact Information (Singapore Research Team)

+65 6531 1231

+65 6531 1249

General Enquiries

Research Admin

+65 6531 1240

Global Macro, Asset Strategy

Joshua Tan +65 6531 1249 Financials, Telecoms

Ken Ang +65 6531 1793

Wong Yong Kai

+65 6531 1685

Commodities, Offshore & Marine

Nicholas Ong +65 6531 5440 **Real Estate**

US Equities

Lucas Tan +65 6531 1229

SINGAPORE

Phillip Securities Pte Ltd

Raffles City Tower 250, North Bridge Road #06-00 Singapore 179101 Tel +65 6533 6001 Fax +65 6535 6631

Website: www.poems.com.sg

JAPAN

Phillip Securities Japan, Ltd.

4-2 Nihonbashi Kabuto-cho Chuo-ku,

Tokvo 103-0026

Tel +81-3 3666 2101

Fax +81-3 3666 6090

Website: www.phillip.co.jp

MALAYSIA Phillip Capital Management Sdn Bhd

B-3-6 Block B Level 3 Megan Avenue II, No. 12, Jalan Yap Kwan Seng, 50450 Kuala Lumpur

Contact Information (Regional Member Companies)

Tel +603 2162 8841 Fax +603 2166 5099 Website: www.poems.com.my

INDONESIA

PT Phillip Securities Indonesia

ANZ Tower Level 23B,

JI Jend Sudirman Kay 33A

Jakarta 10220 - Indonesia

Tel +62-21 5790 0800

Fax +62-21 5790 0809

Website: www.phillip.co.id

Websites: www.phillip.com.hk

HONG KONG

Phillip Securities (HK) Ltd

11/F United Centre 95 Queensway

Hong Kong

Tel +852 2277 6600

Fax +852 2868 5307

CHINA Phillip Financial Advisory (Shanghai) Co Ltd

No 550 Yan An East Road, Ocean Tower Unit 2318. Postal code 200001 Tel +86-21 5169 9200 Fax +86-21 6351 2940

Website: www.phillip.com.cn

THAILAND

Phillip Securities (Thailand) Public Co. Ltd 15th Floor, Vorawat Building,

849 Silom Road, Silom, Bangrak, Bangkok 10500 Thailand Tel +66-2 6351700 / 22680999 Fax +66-2 22680921 Website www.phillip.co.th

> **UNITED STATES Phillip Futures Inc**

141 W Jackson Blvd Ste 3050 The Chicago Board of Trade Building Chicago, IL 60604 USA Tel +1-312 356 9000 Fax +1-312 356 9005

INDIA

PhillipCapital (India) Private Limited

No. 1, C-Block, 2nd Floor, Modern Center, Jacob Circle, K. K. Marg, Mahalaxmi Mumbai 400011 Tel: (9122) 2300 2999

Fax: (9122) 6667 9955 Website: www.phillipcapital.in **FRANCE**

King & Shaxson Capital Limited

3rd Floor, 35 Rue de la Bienfaisance 75008 Paris France Tel +33-1 45633100 Fax +33-1 45636017

Website: www.kingandshaxson.com

AUSTRALIA PhillipCapital

Level 12, 15 William Street, Melbourne, Victoria 3000, Australia Tel +61-03 9629 8288 Fax +61-03 9629 8882

Website: www.phillipcapital.com.au

UNITED KINGDOM

King & Shaxson Capital Limited

6th Floor, Candlewick House, 120 Cannon Street, London, EC4N 6AS Tel +44-20 7426 5950 Fax +44-20 7626 1757

Website: www.kingandshaxson.com

SRI LANKA **Asha Phillip Securities Limited**

No 10, Prince Alfred Tower, Alfred House Gardens. Colombo 3, Sri Lanka

Tel: (94) 11 2429 100 Fax: (94) 11 2429 199 Website: www.ashaphillip.net/home.htm

