### **Unit Trust Model Portfolio**

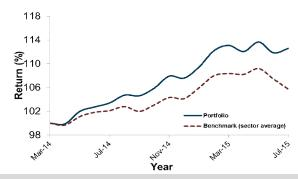
Conservative Portfolio
Jul 2015

By Phillip Securities Research (Singapore)

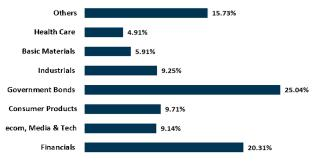
# **Investment Objective**

The Conservative Model Portfolio is design with a primary objective of assuring the safety of the principal by minimizing the downside risk but at the same time achieving long-term capital appreciation of the portfolio as well, consistent with prudent investment management, through investing in multiple asset classes and geographies. The Model Portfolio will comprise of an actively managed basket of funds investing in equities, fixed income, property and commodities related securities in global markets.

## **Cumulative Performance Chart**\*



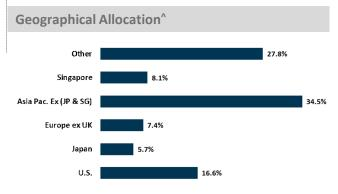
### Sector Allocation<sup>^</sup>



# PhillipCapital Your Partner In Finance

### **Portfolio Commentary**

- ✓ The Portfolio returned 0.67% for the month of July.
- The overall still expansionary central bank policies around the globe remain a structural advantage for equities.
- July was dominated by three major developments: the sharp rise in bond yields, the escalating debt crisis in Greece, and the sell-off in Chinass stock market.
- ✓ In the Eurozone, the Greek debt saga has dominated the agenda in recent months. The situation has now calmed down and the details for the third bailout program are already being finalized.
- ✓ The Chinese economy is experiencing a slowdown in growth. The purchasing managersø index is at a 15-month low. There have been strong outflows and distortions in the domestic equity market
- The output gap in the US is closing due to the cyclical recovery. However, the expansionary monetary policy has pushed the US equity market into expensive territory.
- ✓ Japanese equities remain well supported by the fund inflows.
- ✓ The outlook should remain positive for hard currency bonds from the emerging markets, despite a difficult market environment in the short term.
- The ambitious valuations of high-yield bonds in the Eurozone and U.S. are offset by a continued expansionary monetary policy and improving fundamentals.



Investment Information

5%

5%

<sup>^</sup> Source: FE Holdings and PSR. Sector and Geographical allocations are as at 31 Jul2015 and are subject to change without notice.

Performance Overview		
Return since inception	12.59%	
Return (1 Year)	8.89%	
Sharpe Ratio (1 year annualized)	1.27	
Volatility (1 year annualized)	4.24%	
Portfolio Holdings		
✓ UOB United SGD		25%
✓ Templeton Total Return (USD)		25%
✓ UOB United Emerging Markets Bond		10%
√ Fidelity America		10%
✓ Templeton European		5%
✓ First State Dividend Advantage		15%

mivestificate information		
Inception Date:	April 2014	
Underlying Instrument:	Unit Trusts/ Mutual Funds	
Base Currency:	SGD	
Investment Amount		
Recommended Initial Investment:	SGD 20,000	
Closure:	No minimum time commitment	
Fees:	Applicable fees apply	

Brought to you by Phillip Securities Pte Ltd (A member of PhillipCapital)

Co. Reg. No. 197501035Z

✓ First State Regional China

Lion Global Japan Growth (hedged)

<sup>\*</sup> Source: FE Holdings and PSR. The above performance figures are net of all fees but include the reinvestment of dividends as at 31 Jul 2015. Investment returns are NOT guaranteed. Past performance is not indicative of future performance.

# **Unit Trust Model Portfolio**

Conservative Portfolio
Jul 2015



### **General Disclaimer**

The information provided herein is intended for general circulation and/or discussion purposes only. It should not be construed as an offer or solicitation for the subscription, purchase or sale of the securities, and specifically funds, mentioned herein. No actions should be taken without first viewing the details in a fund's prospectus. Past performance is not necessarily indicative of future returns. Investments in unit trusts are subjected to investment risks, including the possible loss of the principle amount invested. Investors should note that the value of the units and income from the fund may rise as well as decline. Investors should also note that there are limitations whenever performance is stated or comparison is made to another unit trust or index for any specific period as no funds or indices are directly comparable.

Whilst we have taken all reasonable care to ensure that the information contained in this publication is accurate, it does not guarantee the accuracy or completeness of this publication. Any advice contained in this publication is made only on a general basis and is subject to change without notice. We have not given any consideration to and have not made any investigation of the investment objectives, financial situation or particular needs of any specific person or group of persons as we are not in possession of any such information. Accordingly, no warranty whatsoever is given and no liability whatsoever is accepted for any loss arising whether directly or indirectly as a result of any person or group of persons acting on such information and advice. Unit trusts are not obligations of, deposits in, or guaranteed by, Phillip Securities Pte Ltd or any of its affiliates.

It does not take into account the specific investment objectives, financial situation or particular needs of any particular person.

Without prejudice to the generality of the foregoing, please seek advice from a financial adviser regarding the suitability of any investment product taking into account your specific investment objectives, financial situation or particular needs before you make a commitment to purchase the investment product. In the event that you choose not to seek advice from a financial adviser, you should consider whether the product in question is suitable for you. This does not constitute an offer or solicitation to buy or sell or subscribe for any security or financial instrument or to enter into a transaction or to participate in any particular trading or investment strategy.

### **DISCLOSURE OF INTEREST**

Statement pursuant to section 36 of the Financial Advisers Act. Phillip Securities Pte Ltd and its directors and employees may have interest in the securities recommended herein from time to time, and its associates and connected persons may also have positions from time to time. Opinions and views expressed in this report are subject to change without notice.

PhillipCapital is a group of companies who together offer a full range of quality and innovative financial services to retail, corporate and institutional customers. Member companies in Singapore include Phillip Securities Pte Ltd, Phillip Securities Research Pte Ltd, Phillip Financial Pte Ltd, Phillip Futures Pte Ltd, Phillip Trading Pte Ltd, Phillip Capital Management (S) Ltd, CyberQuote Pte Ltd, International Factors (Singapore) Ltd and ECICS Ltd.

Information on any and all independent PhillipCapital members and the respective financial services they offer can be obtained through the following website – www.phillip.com.sg. Members can otherwise be identified by their authorised use of PhillipCapital brand name along with their own name in their documentation and literature.

Past performance figures as well as any projection or forecast used in this publication, are not necessarily indicative of future or likely performance of any investment products. No actions should be taken without first viewing the details in a fund's prospectus.

Directors and employees may have interest in the securities recommended herein from time to time, and its associates and connected persons may also have positions from time to time. Any unit trusts mentioned in the above newsletter is not intended for U.S. citizens.

250 North Bridge Road, #06-00 Raffles City Tower, Singapore 179101

Visit us at : www.phillip.com.sg